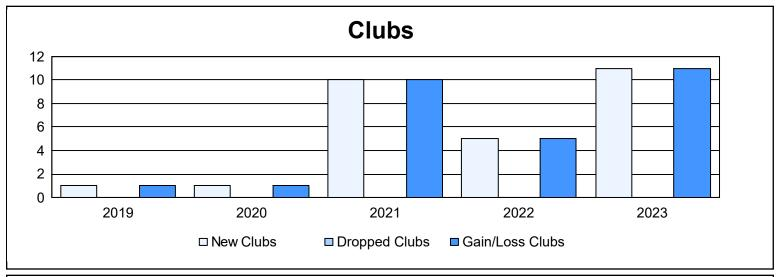
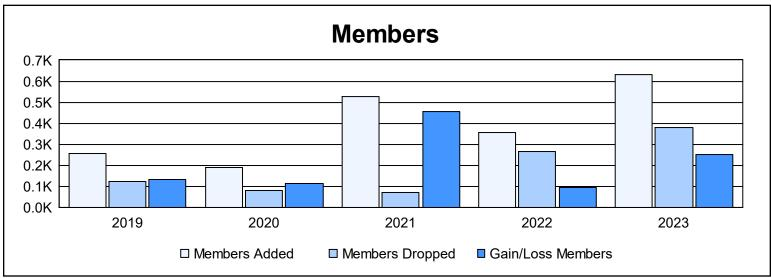
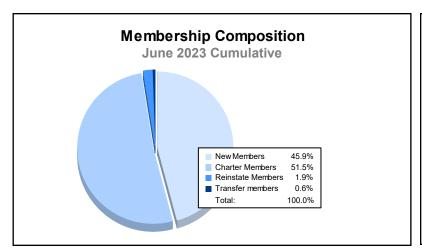
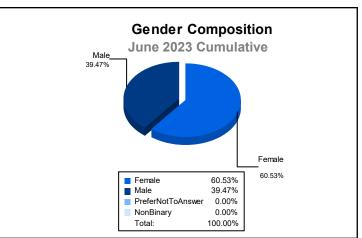
District E 1 As of June 2023 Cumulative

Year	New Clubs	Dropped Clubs	Gain/ Loss Clubs	New Members	Charter Members	Reinstate Members	Transfer Members	Total Member Added	Total Members Dropped	Gain/ Loss Members
2018-2019	1	0	1	198	54	0	2	254	122	132
2019-2020	1	0	1	160	24	0	6	190	79	111
2020-2021	10	0	10	239	281	1	4	525	71	454
2021-2022	5	0	5	200	155	1	1	357	265	92
2022-2023	11	0	11	289	324	12	4	629	380	249
Average	6	0	6	217	168	3	3	391	183	208









MBR0065 Page 2 of 2 5/10/2024 0:27:47PM